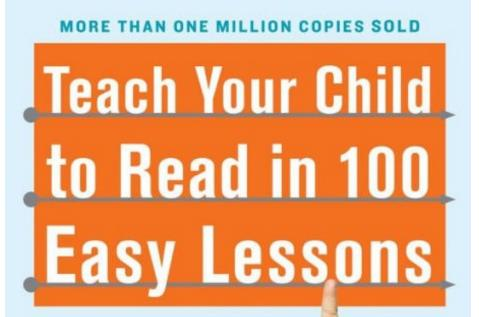
Teach Your Child To Read In 100 Easy Lessons PDF

Phyllis Haddox, Elaine Bruner, Siegfried

Engelmann



Book

This remarkable step-by-step program teaches your child to read in just 20 minutes a day—with love, care, and joy a parent and child can share!



More Free Books on Bookey

PHYLLIS HADDOX . E

About the book

Transform Your Child's Reading Journey with a Proven Method Join the ranks of over one million satisfied families with *Teach Your Child to Read in 100 Easy Lessons*. This exceptional phonics-based system guides you through a straightforward, step-by-step approach that transforms reading into a joyful experience shared between parent and child. Dedicate just twenty minutes each day, and watch as your little one blossoms into an independent reader.

Completely Revised and Enhanced!

This updated edition now includes a Practical Guide for parents and an exciting new section featuring extra learning materials!

What Readers are Saying:

"[A] magical book...I've seen this method work in my own home, having used it with both of my children and watched that light go on." —*John McWhorter*, *The New York Times*

"Countless parents have told me they used this book to teach their child how to read when their child wasn't being taught in school." —*Emily Hanford*, host of the APM podcast, *Sold a Story: How Teaching Kids to Read Went So Wrong*

Is Your Child Ready to Read?



- Is your four- or even three-year-old showing excitement about reading?

- Is your child pretending to read or asking curious questions during storytime?

- Has your kindergartner struggled to read simple words without memorizing them?

- Want to empower your child with a research-backed reading methodology?

Teach Your Child to Read in 100 Easy Lessons is an adaptation of a highly regarded educational program designed for schools, validated by over 100 formal studies showcasing the effectiveness of the Direct Instruction approach to phonics and foundational reading skills.

Easy-to-Follow Structure

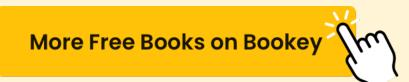
With its clear, color-coded 100 lessons, this program equips you to teach your child basic and advanced reading skills, achieving approximately second-grade reading proficiency.

The Gift of Reading

Invest just twenty minutes a day and embark on this enriching journey to literacy together. Your child will gain crucial reading skills while building confidence and a sense of accomplishment.



Bonus: Additional training videos and supplementary materials are available for free at [StartReading.com](http://startreading.com). Start your reading adventure today!





Why using the Bookey app is better than reading PDF?



Try Bookey App to read 1000+ summary of world best books Unlock 1000+ Titles, 80+ Topics

RULES

Ad

New titles added every week



Insights of world best books



Free Trial with Bookey 🥻 😽



Why Bookey is must have App for Book Lovers



30min Content

The deeper and clearer interpretation we provide, the better grasp of each title you have.



Text and Audio format

Absorb knowledge even in fragmented time.



Quiz

Check whether you have mastered what you just learned.



And more

Multiple Voices & fonts, Mind Map, Quotes, IdeaClips...

Free Trial with Bookey



Teach Your Child To Read In 100 Easy Lessons Summary

Written by Books1





Who should read this book Teach Your Child To Read In 100 Easy Lessons

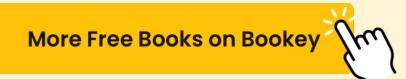
"Teach Your Child to Read in 100 Easy Lessons" is an essential resource for parents, educators, and caregivers who want to foster early literacy skills in young children. This book is particularly beneficial for those teaching preschool and kindergarten-age kids, as it offers a structured and systematic approach to phonics-based reading instruction. Additionally, it is suitable for individuals looking for a straightforward method to support children who may struggle with traditional reading programs or who are learning to read for the first time. With its user-friendly lessons and engaging activities, this book empowers adults to confidently guide children through their reading journey.





Key insights of Teach Your Child To Read In 100 Easy Lessons in table format

Title	Teach Your Child to Read in 100 Easy Lessons
Authors	Phyllis Haddox, Elaine Bruner, Siegfried Engelmann
Publication Year	1986
Target Audience	Parents and Educators
Purpose	To provide a step-by-step method for teaching children to read.
Key Features	Structured lessons, phonics-based approach, incremental learning, activities for practice.
Lesson Structure	Each lesson is designed to take about 20 minutes.
Content	Phonetic sounds, blending words, sight words, reading comprehension.
Special Techniques	Use of consistent daily practice, reinforcement through simple exercises.
Target Age	Ideal for children ages 4-7, but adaptable for older beginners.
Outcomes	Aim to have children reading at a first-grade level by the end of the





Title	Teach Your Child to Read in 100 Easy Lessons
	book.
Philosophy	Focuses on direct instruction and systematic phonics to build reading skills.





Teach Your Child To Read In 100 Easy Lessons Summary Chapter List

1. Introduction to the Reading Journey: Understanding the Importance of Early Literacy

2. Preparing for Success: Essential Materials and Mindset for Teaching

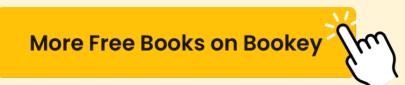
3. Breaking Down Sounds: The Foundation of Phonics and Letter Recognition

4. Building Vocabulary: Strategies for Expanding Word Knowledge and Comprehension

5. Engaging Activities: Fun Ways to Reinforce Reading Skills at Home

6. Progressing through the Lessons: Navigating the Structure of the 100Easy Lessons

7. Celebrating Milestones: Encouraging Lifelong Reading Habits and Love of Learning





1. Introduction to the Reading Journey: Understanding the Importance of Early Literacy

Reading is not merely a skill to be learned; it is a vital tool for communication and a gateway to knowledge and culture. In the modern world, proficiency in reading is indispensable, shaping not just academic success but also personal and professional development. Understanding the importance of early literacy cannot be overstated. It sets the foundation for a child's educational journey and fosters a love for learning that can last a lifetime.

The early years of a child's life are crucial for their cognitive and language development. Studies have shown that children who are exposed to reading at an early age exhibit enhanced cognitive skills and academic performance in later years. Reading stimulates brain development, stimulates curiosity, and cultivates important social-emotional skills, such as empathy and understanding. It goes beyond the mere act of decoding letters and words; it opens up a world of imagination and critical thinking.

Furthermore, early literacy creates a rich tapestry of connections in a child's mind. As children engage with stories, they form mental images, draw conclusions, and make inferences, all of which are foundational skills for effective learning. The ability to grasp concepts from narratives helps



children in all areas of their education, from science to social studies, as they learn to synthesize information and think critically about the world around them.

Moreover, reading serves to bond parents and children. The shared experience of reading together fosters strong relationships and nurtures a child's emotional well-being. When a parent sits down to read, it is not just about the transfer of information; it is an opportunity for connection, communication, and collaboration. As parents model and share their enthusiasm for books, children are more likely to develop a positive attitude toward reading, seeing it as both enjoyable and valuable.

In a world where distractions are rampant, instilling a love for reading is more important than ever. Engaging with literature enhances a child's attention span and ability to focus—skills that are essential in an increasingly fast-paced society. By prioritizing early literacy, we not only prepare children for academic challenges but also equip them to navigate their future, fostering life skills that will serve them well throughout their lives.

The journey of reading is not linear; it requires commitment, patience, and support from caregivers and educators alike. As we embark on this journey together, we acknowledge that every small step taken today contributes to a



child's future success. Together, we will explore the strategies and tools necessary to inspire the next generation of readers, ensuring they soar to new heights in their literacy journey.





2. Preparing for Success: Essential Materials and Mindset for Teaching

To embark on the rewarding journey of teaching your child to read, equipping yourself with the right materials and cultivating a positive mindset are crucial. In "Teach Your Child to Read in 100 Easy Lessons," the authors emphasize that effective reading instruction hinges on both the physical resources you gather and the attitude you adopt as an educator.

First and foremost, having the essential materials on hand is key. The foundational resources include the book itself, which provides a structured approach to reading instruction. Additionally, you will need basic writing supplies like pencils, a comfortable workspace for your child, and perhaps some colorful visuals or charts of letters and sounds to reinforce learning. These tools serve not just as aids in teaching but also as motivational elements that make reading a more engaging and less daunting endeavor for your child.

The physical space where the teaching will take place should be both inviting and conducive to learning. Create a distraction-free zone that is comfortable and filled with natural light if possible. This environment should inspire a love for reading, with books readily available and easy to access. Surrounding your child with diverse reading materials, such as picture books, early readers, and interactive books, can also enhance their



engagement and foster a love for stories and language from the outset.

Equally important is the mindset you cultivate as you prepare to teach. Approach the process with patience, positivity, and encouragement. It's essential to recognize that every child learns at their own pace, and maintaining a nurturing attitude can help alleviate any frustration that may arise during the lessons. Celebrate small achievements, whether it's correctly pronouncing a word or completing a lesson, as these moments build confidence and enthusiasm for further learning.

Moreover, believe in the effectiveness of the program and your role as an instructor. Your enthusiasm for reading and teaching will be contagious, fostering a positive learning atmosphere. Children are perceptive, and your attitude can significantly impact their willingness to learn. By conveying excitement about reading, you will help your child associate the process with joy and accomplishment rather than pressure.

Lastly, prepare yourself mentally by envisioning the outcomes you desire. Consider setting realistic goals for progress and maintain flexible expectations. This journey will not just be about teaching reading; it will also be about bonding over stories, experiences, and discoveries. The goal is to create lasting memories that will extend beyond just the act of reading.



In summary, preparing for success in teaching your child to read involves gathering the necessary materials and nurturing a supportive, enthusiastic mindset. This foundation will set the stage for an effective and enjoyable learning experience, making the journey toward literacy both meaningful and memorable.





3. Breaking Down Sounds: The Foundation of Phonics and Letter Recognition

Breaking down sounds, or phonemic awareness, is a critical element of teaching children how to read. This foundational skill allows young learners to recognize and manipulate the sounds of spoken language, which is essential for developing fluency in reading and writing. Phonics, the relationship between letters and their corresponding sounds, plays an integral role in this process.

When children learn to break down sounds, they start by understanding that words are made up of individual sounds or phonemes. For example, the word "cat" is composed of three distinct sounds: /k/, /æ/, and /t/. Teaching children to identify and segment these sounds helps them decode words as they encounter new text.

Phonics instruction focuses on the systematic teaching of sound-letter relationships. For instance, children learn that the letter "b" represents the /b/ sound and that combining letters can create new sounds. Techniques like sounding out words and blending sounds together reinforce this understanding. This approach encourages children to "sound it out" when they encounter unfamiliar words, enabling them to become independent readers.



Incorporating various activities can enhance phonics and letter recognition. Using flashcards with letters and pictures, singing phonics songs, and playing sound games are all engaging ways to support this learning. By associating different sounds with letters and practicing through interactive methods, children can build their confidence.

Visual aids, such as charts displaying the alphabet alongside images that begin with each letter, also serve as beneficial tools. These visual connections aid memory retention and help to solidify the relationship between sounds and letters in young minds. Additionally, repetition is essential in this phase; repeatedly practicing sound-letter associations enables children to internalize the concepts and apply them in reading.

Moreover, the early exposure to phonics sets the groundwork for recognizing patterns in words, which is particularly useful when they encounter similar-sounding words or word families. For instance, understanding the -at family (such as cat, hat, mat) makes it easier for children to decode new words that follow the same phonetic structure.

Overall, breaking down sounds and focusing on phonics is fundamental in early literacy education. It equips children with the essential tools needed for reading fluency and fosters a lifelong love for reading. This foundation not only aids in their immediate literacy skills but also enhances their overall



communication abilities, setting them up for academic success as they progress in their reading journey.





4. Building Vocabulary: Strategies for Expanding Word Knowledge and Comprehension

Building a robust vocabulary is crucial in the early stages of reading development. A strong vocabulary enhances comprehension and overall literacy success. In "Teach Your Child to Read in 100 Easy Lessons," several strategies are introduced to help parents and educators expand their child's word knowledge effectively.

One of the primary strategies suggested is engaging children in rich conversations. By discussing various topics and asking open-ended questions, you can introduce new words and contexts in which they can be used. This method not only builds vocabulary but also helps develop critical thinking skills. For instance, when reading a story together, pause to ask questions about the plot or characters, encouraging your child to express their thoughts using newly acquired words.

Another key approach involves utilizing context clues. When children encounter unfamiliar words while reading, guiding them to use surrounding text to infer meanings can significantly enhance their comprehension skills. Encourage your child to ask, "What could this word mean based on what's happening in the story?" Providing examples and explanations can solidify their understanding and encourage them to use these strategies



independently.

Additionally, interactive vocabulary games can be a fun and effective way to reinforce new words. Activities such as word match games, flashcards, or even simple online vocabulary quizzes can engage children and promote retention of new terminology. Incorporating movement and creativity into vocabulary learning, like acting out words or drawing illustrations, can make the learning experience memorable.

Reading diverse texts is also essential for vocabulary building. Expose your child to various genres such as fiction, non-fiction, poetry, and informational texts. This practice not only broadens their lexical range but also introduces them to different writing styles and contexts. Discussing these texts afterwards helps solidify the new vocabulary and connects words to real-life situations.

Moreover, encouraging daily reading habits can organically expand your child's vocabulary. Set aside time each day for quiet reading sessions where they can explore books of their choice. As they encounter new words, be there to help them decode meanings, understand pronunciations, and contextualize usage. Creating a reading-friendly environment that includes access to a wide selection of age-appropriate books can inspire a love for reading and stimulate ongoing vocabulary expansion.



Finally, showing a genuine interest in your child's learning journey fosters motivation. Celebrating new words learned and discussing their meanings reinforces the notion that vocabulary is valuable. Encouraging children to use new words in their everyday conversations fosters self-confidence in their language skills and promotes an intrinsic love for learning.

These strategies outlined in "Teach Your Child to Read in 100 Easy Lessons" not only provide practical methods for building a strong vocabulary but also create a nurturing environment that respects and promotes literacy development. By integrating these practices into your routine, you will not only be enhancing your child's vocabulary but also fostering a lifelong appreciation for reading and learning.





5. Engaging Activities: Fun Ways to Reinforce Reading Skills at Home

Reinforcing reading skills at home doesn't have to be a daunting task; in fact, it can be an enjoyable experience that fosters both learning and bonding between parents and children. By integrating fun and engaging activities into daily routines, you can enhance your child's reading skills while making literacy a delightful journey. Here are several engaging strategies that you can implement to make learning to read an exciting adventure:

1. **Interactive Storytelling:** Turn storytime into an interactive experience. As you read aloud, encourage your child to participate by making predictions about what will happen next or by asking them open-ended questions about the characters and plot. This helps develop critical thinking and comprehension skills while making reading an engaging and shared activity.

2. **Reading Games:** Incorporate games that emphasize reading skills. For instance, use flashcards for sight words, play word bingo, or create matching games with pictures and words. These activities not only reinforce letter recognition and vocabulary but also allow children to associate learning with play, making the process enjoyable.

3. **Rhymes and Songs:** Engage your child with nursery rhymes and



songs. The rhythmic quality of rhymes helps with phonemic awareness, and singing can make memory retention easier. Encourage them to clap along or do movements to the rhythm, enhancing their engagement and helping to solidify the sounds associated with letters and words.

4. **Creative Crafts:** Integrate art into reading activities. After reading a story, encourage your child to draw their favorite scene or character. They can also create a mini-book where they write and illustrate a story inspired by what they read. This reinforces comprehension and allows them to express their understanding creatively.

5. **Literacy Scavenger Hunts:** Create scavenger hunts within your home or yard where children find objects that begin with a specific letter or spell out words. This not only makes reading fun but also encourages letter and sound recognition in a dynamic and active way.

6. **Reading Aloud Together:** Establish a routine where you read together every day. Choose a variety of books that cater to your child's interests, and don't hesitate to introduce them to new genres. Encourage them to read aloud to you as well, gradually increasing their confidence and fluency.

7. **Using Technology:** Leverage educational apps and audiobooks that focus on reading skills. Many apps gamify learning and can be quite



engaging for children, offering another layer of interactive experience that caters to their tech-savvy nature.

8. **Cooking and Reading:** Involve your child in cooking by having them read the recipe with you. This practice reinforces reading in a practical context, connecting the act of reading with real-life experience, and teaches them to follow instructions while having fun.

By incorporating these engaging activities into your routine, you create an environment where reading is seen as a delightful and rewarding experience. The goal is to foster a love for literature and learning, ensuring that your child develops the skills and confidence necessary for reading success. These practices not only help in reinforcing what they learn but also enrich their literacy journey, making it memorable and effective.





6. Progressing through the Lessons: Navigating the Structure of the 100 Easy Lessons

"Teach Your Child to Read in 100 Easy Lessons" is meticulously designed to guide both parents and young learners through a structured reading program that fosters skill development in a simple and engaging way. Each lesson builds upon the previous one, introducing new concepts while reinforcing what has already been learned. The structure of the lessons is critical in ensuring a smooth progression for the child, as it is designed to balance introduction and review, thereby solidifying knowledge and skills.

The lessons are organized into three main components: phonics, vocabulary, and comprehension. Phonics is the core focus, with an emphasis on breaking words down into their constituent sounds, which helps children understand the relationship between letters and sounds. This foundational skill is built through consistent daily practice, where each lesson typically takes about 20 minutes.

Each lesson begins with a clear set of objectives, which helps both the parent and child understand what they are aiming to achieve. Parents are encouraged to read the instructions carefully, ensuring they can guide their child effectively through the activities. The use of a scripted format makes it accessible, as parents can follow along easily without needing extensive prior knowledge about teaching reading.



As children progress through the lessons, they encounter a mix of new letter sounds, sight words, and simple sentences. The lessons increasingly incorporate these elements in a fun and engaging manner, often using illustrations and playful activities to keep the child interested. For instance, the book provides a series of exercises that not only teach children how to recognize and pronounce words but also how to use them in context. Through repeat exposure and practice, children gain confidence in their reading abilities.

The structure also includes frequent reviews, ensuring that children have ample opportunity to practice and internalize their new knowledge. The lessons are designed to be cumulative; each new skill revisits and reinforces previous lessons, thereby creating a robust learning pathway. This spiraling structure helps avoid gaps in knowledge as children learn, making sure they not only remember what they've learned but can also apply it independently.

Additionally, there are specific tips and tricks integrated throughout the lessons to assist parents in addressing potential challenges. For example, if a child struggles with a particular sound or word, parents are provided with strategies for additional practice, ensuring that each child can work at their own pace and comfort level.



Progressing through these lessons is not merely about achieving the end goal of reading proficiency; it is also about nurturing a love for learning and reading. By celebrating small victories along the way—such as finally mastering a challenging word or completing a series of lessons—children begin to associate reading with joy and accomplishment.

Overall, navigating the structure of "Teach Your Child to Read in 100 Easy Lessons" allows parents to effectively support their children on their reading journey. Its step-by-step format ensures that each child can learn at their own pace while building a solid foundation in literacy that will serve them well beyond the pages of this book.





7. Celebrating Milestones: Encouraging Lifelong Reading Habits and Love of Learning

Celebrating milestones in a child's reading journey is a crucial aspect of fostering a lifelong love of reading and learning. Each small achievement, whether it's mastering a new sound, reading a complete book independently, or comprehending a new concept, deserves recognition. Celebrations can take many forms, from verbal praise to tangible rewards, and they play a significant role in reinforcing a child's self-esteem and motivation.

To begin with, acknowledging a child's accomplishments can take place right from the first lesson when they correctly identify a letter or sound. Simple affirmations such as a sticker on a chart, a special outing, or even just enthusiastic praise can create positive associations with reading activities. The key is to ensure that these celebrations feel personal and genuine, allowing the child to feel proud of their efforts.

As children progress through the lessons, setting incremental goals and celebrating each milestone can help maintain their interest and enthusiasm for reading. For instance, once a child completes a set number of lessons, a small celebration like a themed reading party can be organized, where they can share their favorite books with family and friends. This not only fosters their love of reading but also demonstrates the importance of community and shared experiences in the learning process.



In addition, parents and educators can instigate annual traditions that center around reading achievements. For example, a 'Book Day' could be established, where every year, children are encouraged to read their favorite stories aloud. This tradition will not only celebrate their growth as readers but also create lasting memories tied to their literacy journey.

Encouraging children to share what they read with others is another effective way to cultivate a love of learning. By involving siblings, friends, or family, children can discuss their thoughts and insights on various texts, reinforcing their comprehension and critical thinking skills. This shared experience promotes further exploration of literature and can lead to a broader understanding of different genres and themes.

Moreover, introducing the concept of reading challenges can be motivating. Establishing a family or classroom reading challenge, where children keep track of the number of books they read within a set period, can add a layer of excitement and engagement. Rewards for completing these challenges could include choosing the next family book to read together or earning extra screen time.

Finally, it is essential to model a loving and respectful attitude towards reading in everyday life. When children observe adults who are passionate



about books and learning, they are more likely to adopt similar behaviors. Reading together, visiting libraries, or discussing books can set a positive tone about the role of literacy and learning in their lives.

In conclusion, celebrating milestones not only marks the progress in a child's reading skills but also builds a solid foundation for a lifelong love of reading and learning. By recognizing achievements, creating traditions, and engaging in communal reading experiences, children are more likely to associate positive emotions with reading, setting them on a path towards a fulfilling relationship with books and knowledge.





5 Key Quotes of Teach Your Child To Read In 100 Easy Lessons

1. "Reading is a critical foundation for all learning and should be instilled early in a child's life."

2. "A child learns best when instruction is clear, structured, and consistent."

3. "The joy of reading opens doors to imagination and knowledge, enriching a child's future."

4. "Patience and encouragement are essential tools for every parent in the journey of teaching their child to read."

5. "Success in learning to read is achieved through practice, repetition, and positive reinforcement."









1000+ Book Summaries to empower your mind 1M+ Quotes to motivate your soul

