
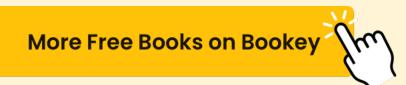
The Bride's Essential Wedding Planner PDF

Amy Nebens, Greg Stadler (Illustrator)







About the book

The Ultimate Wedding Planning Companion

Introducing the Deluxe Edition of The Bride's Essential Wedding Planner, a must-have for every modern bride-to-be! This comprehensive guide not only organizes your big day but also offers an array of bonus materials to enhance your wedding planning experience.

Key Features:

- Bonus Content:
 - Honeymoon budget worksheet
 - Sample thank you notes
 - Creative favor ideas
 - Suggestions for incorporating something "old, new, borrowed, and blue"

Why Choose This Planner?

With all the tools you need at your fingertips, this planner is like having a personal wedding consultant. It's filled with:


- Up-to-date Information: Navigate the entire planning process with ease.
- Checklists: Follow a step-by-step approach to stay organized.
- Interview Questions: Ensure you ask the right things to potential service providers.
- Worksheets: Keep track of vendor services and costs.



- DIY Tips: Save money while adding personal touches to your day.
- Quick Advice: Get at-a-glance tips tailored for modern weddings.
- 16-month Fill-in Calendar: Plan ahead to avoid last-minute stress.

- Organizers: Designed pockets for business cards, guest lists, and seating charts, and convenient pockets on all tab dividers.

This deluxe edition is not just a planner; it's your partner in crafting the wedding of your dreams!





Why using the Bookey app is better than reading PDF?



Try Bookey App to read 1000+ summary of world best books Unlock 1000+ Titles, 80+ Topics

RULES

Ad

New titles added every week



Insights of world best books



Free Trial with Bookey 🥻 😽



Why Bookey is must have App for Book Lovers



30min Content

The deeper and clearer interpretation we provide, the better grasp of each title you have.



Text and Audio format

Absorb knowledge even in fragmented time.



Quiz

Check whether you have mastered what you just learned.



And more

Multiple Voices & fonts, Mind Map, Quotes, IdeaClips...

Free Trial with Bookey



The Bride's Essential Wedding Planner Summary

Written by Books1





Who should read this book The Bride's Essential Wedding Planner

"The Bride's Essential Wedding Planner" by Amy Nebens and illustrated by Greg Stadler is a must-read for brides-to-be who are navigating the often overwhelming journey of planning their wedding. This comprehensive guide is perfect for anyone seeking to simplify the wedding planning process, whether they are organizing a large extravagant affair or a more intimate celebration. The book caters to those who appreciate thoughtful organization, creative ideas, and practical advice, making it ideal for first-time brides as well as those wanting to refresh their planning strategies. It's also a valuable resource for wedding planners looking for a reliable, detailed reference to aid their clients, ensuring that no aspect of the wedding is overlooked.





Key insights of The Bride's Essential Wedding Planner in table format

Title	The Bride's Essential Wedding Planner
Authors	Amy Nebens, Greg Stadler (Illustrator)
Genre	Wedding Planning / Guide
Overview	A comprehensive guide designed for brides-to-be to help them plan, organize, and execute their wedding effectively.
Key Features	 Checklists for wedding planning Budgeting tools Timeline creation Vendor contact pages Inspiration and creative ideas Helpful tips and strategies
Target Audience	Engaged couples, particularly brides seeking organized planning for their wedding preparations
Noteworthy Aspects	 User-friendly layout Encourages personalization and creativity Includes interactive elements like worksheets and note sections
Publication Year	2011
Purpose	To provide brides with a structured approach to planning their wedding while ensuring a memorable and smooth experience.



The Bride's Essential Wedding Planner Summary Chapter List

- 1. Introduction: Preparing for Your Wedding Journey with Confidence
- 2. Understanding the Wedding Planning Process: Key Steps to Organize
- 3. Budgeting Wisely: How to Manage Your Wedding Finances
- 4. Choosing the Right Venue: Tips for Selecting the Perfect Location
- 5. Bridal Party Selection: Finding the Right People for Your Day
- 6. Creative Ideas for Personalizing Your Wedding
- 7. Final Touches and Day-of Planning: Ensuring a Stress-Free Experience





1. Introduction: Preparing for Your Wedding Journey with Confidence

Planning a wedding can be an exhilarating yet daunting task, filled with excitement and anticipation, but also stress and uncertainty. In this essential introduction to your wedding journey, Amy Nebens guides you through the foundational steps to embark on this significant milestone with confidence and clarity. Emphasizing the importance of organization, the first step is to accept that this process is a journey — one that you, as a couple, will navigate together, making every choice and decision a reflection of your unique love story.

Understanding that each wedding is different, the introduction stresses the importance of setting realistic expectations from the beginning. You'll learn to cultivate an open mindset, allowing for both spontaneity and structure in your planning. The authors advocate for embracing the excitement of creating the day you've always dreamed of while also remaining adaptable to the inevitable surprises that may come your way.


A key element in this phase of planning is effective communication. Nebens illustrates the significance of discussing your wedding vision and desires openly with your partner, family members, and essential advisors like wedding planners. Collaborative conversations can help solidify your ideas and alleviate any potential tension, enabling you to create a day that



resonates with your collective wishes and expectations.

As you prepare for this journey, it is equally crucial to establish a framework for your planning process. Timelines and checklists emerge as invaluable tools to keep you organized and on track. The introduction provides a framework to guide you through the various stages of wedding planning, incorporating timelines that break down tasks into manageable chunks, ensuring you don't feel overwhelmed as your big day approaches.

Finally, the introduction emphasizes the need for self-care throughout your planning process. The journey toward your wedding day should be a celebration of your love, not just a checklist of tasks. Taking moments for yourself and your partner to connect amidst the planning chaos is critical, allowing you both to fully enjoy this special time in your lives. By embracing these principles, you'll set a solid foundation for a joyous wedding planning experience, allowing you both to face the days ahead with excitement and confidence.





2. Understanding the Wedding Planning Process: Key Steps to Organize

Planning a wedding can feel overwhelming, but breaking it down into manageable steps can create a smoother, more organized experience. Start by defining your vision for the wedding; consider the overall theme and mood you desire, whether that be elegant, rustic, or whimsical. Next, creating a checklist is crucial. Outline all aspects of the wedding planning process, from the big decisions like the venue and guest list, to the smaller details such as favors and place settings. This tangible list serves not only as a guide but also as a way to track your progress.

Once you have a checklist, set a timeline to ensure everything gets done in a timely manner. A timeline helps you identify when each task should be completed, reducing last-minute stress. Typically, a well-structured timeline covers a year to several months in advance, with key milestones such as booking vendors and sending invitations highlighted.

After establishing a timeline, the next step is prioritizing tasks according to importance and deadlines. Recognizing which elements need immediate attention versus those that can wait will help you maintain focus and prevent feeling overwhelmed.

Effective communication is another essential step in the planning process.



Whether it's with your partner or family members involved in the planning, keeping an open line of communication ensures everyone is engaged and aware of developments. Regular meetings or check-ins can facilitate this process.

Next, assembling your wedding team is key—this includes vendors, family, and friends who may assist in various capacities. Do thorough research when selecting vendors such as photographers, caterers, and florists to ensure they align with your vision. Don't hesitate to ask for recommendations and read reviews to find trusted professionals.

Furthermore, it's important to be flexible throughout the planning process. Unexpected changes can occur, whether due to vendor availability or personal circumstances. Approaching these adjustments with an open mind will help you navigate challenges more gracefully and keep the experience enjoyable.

Lastly, after all major decisions and details have been organized, take the time for self-care. Wedding planning is part of a significant life transition, and it's essential to check in with yourself emotionally and mentally throughout the journey. This ensures you remain present and joyful on your special day.



By following these key steps—defining your vision, creating a checklist and timeline, prioritizing tasks, maintaining communication, assembling a reliable wedding team, being flexible, and nurturing self-care—you can confidently navigate the wedding planning process, transforming the once-daunting task into an exciting journey towards your wedding day.





3. Budgeting Wisely: How to Manage Your Wedding Finances

Budgeting for a wedding can often feel overwhelming, but with the right approach and a clear plan, couples can manage their finances effectively while creating the day of their dreams. The key to budgeting wisely lies in understanding your priorities, establishing a realistic budget, and maintaining flexibility throughout the planning process.

To begin, it's vital to sit down together with your partner and discuss your overall financial situation. Determine how much you are willing to spend on your wedding, taking into account any contributions from family members or friends. This initial conversation not only establishes a clear budget but also enables both partners to be on the same page regarding expectations and limitations.

Once you have a figure to work with, break down the budget into specific categories such as venue, catering, attire, decorations, photography, and entertainment. This breakdown allows for a more detailed analysis of where your money will go and helps to prevent overspending in any one area. A wedding budget worksheet, or even a simple spreadsheet, can help track expenses and ensure that all costs are accounted for. It's also a good idea to include a contingency fund, typically around 10% of your total budget, to cover any unexpected expenses that may arise as you finalize your wedding



plans.

Prioritization is essential when it comes to spending. Discuss what elements are most important to both of you and allocate your resources accordingly. For example, if having a live band is non-negotiable for your celebration, it may necessitate cutting costs in another area, such as choosing a less expensive venue or a simpler floral arrangement.

Flexibility is also a critical component of budgeting. As you plan, be prepared for prices to fluctuate or for certain vendors to be booked well in advance. Being open to adjusting your plans or exploring alternative options can keep your budget on track without sacrificing your vision.

Lastly, it's beneficial to shop around for the best deals and consider DIY options for elements like invitations or centerpieces, which can lead to significant savings. Don't hesitate to negotiate with vendors and ask for package deals that could offer better value for your needs.

In conclusion, managing your wedding finances effectively requires careful planning, open communication, and a willingness to adapt. By establishing a clear budget, prioritizing your spending, and remaining flexible, you can create a wedding experience that reflects your dreams while keeping stress about finances at bay.



4. Choosing the Right Venue: Tips for Selecting the Perfect Location

Selecting the perfect venue is one of the most critical decisions in the wedding planning process as it sets the stage for your entire event. Here are important tips and considerations to help you choose a location that aligns with your vision, budget, and logistics.

First, establish your wedding style and theme. Whether you envision a romantic garden ceremony, an elegant ballroom reception, or a rustic barn gathering, your venue should complement your chosen aesthetic. Spend some time visualizing how each potential location aligns with your overall wedding theme, as this will make your decision-making process more manageable.

Next, determine the guest list size as it directly influences venue selection. It's crucial to find a space that can comfortably accommodate your guests. Make a rough estimate of the number of people you plan to invite before you begin touring venues. A venue that is too small will feel cramped, while one that is excessively large may result in an atmosphere that feels empty and uninviting.

Budget is another vital factor. Venues can vary widely in cost based on location, amenities, and time of year. Be transparent with your venue about



your budget to find options that meet your financial constraints. Remember to inquire about any hidden fees, such as service charges or gratuities, to ensure you understand the full scope of costs involved.

Accessibility and location matter significantly when considering your venue. Aim for a place that is convenient for most of your guests. If many are traveling from out of town, consider a location near airports or hotels. Verify that the site is accessible for elderly and disabled guests, as everyone should be able to partake in your joyful celebration.

Don't forget to explore venues that offer flexibility in terms of services and packages. Some venues provide inclusive wedding packages that can ease the planning process, while others may allow you to bring in your preferred vendors. Consider your own planning and organization abilities, as well as your willingness to coordinate individual elements versus the convenience of an all-in-one service.

Visit potential venues in person to get a feel for the atmosphere. Photographs online can be deceiving; walking through a space allows you to visualize how your wedding would fit within the environment. Take note of the décor, lighting, and layout, and assess how the venue can be transformed to reflect your style.



Lastly, trust your instincts. You'll often sense if a venue feels right for you and your partner. Consider how you and your guests would enjoy spending time in that space. If a particular venue resonates with you emotionally, it may just be the perfect choice to host the celebration of your love.

By keeping these tips in mind, you can confidently navigate the venue selection process and pave the way for an unforgettable wedding day.





5. Bridal Party Selection: Finding the Right People for Your Day

Selecting the right bridal party is one of the most crucial decisions you will make during your wedding planning journey. Your bridal party will not only stand by your side on your big day but will also play a significant role in supporting you throughout the planning process, making it essential to choose individuals who align with your vision and values.

Begin by considering who you want to have in your bridal party. This group typically includes your maid of honor or matron of honor, bridesmaids, and perhaps flower girls. Think about your closest friends and family members: who has been there for you during significant life moments? Who do you feel comfortable leaning on for support? Remember, it's not just about the number of people; it's about choosing those who share your enthusiasm and can contribute positively to your wedding experience.

Once you have a list of potential candidates, it's wise to think about each individual's strengths and what they can bring to your planning process and day. For example, if one of your friends is particularly organized, they might be great at helping you manage details or coordinate with vendors. Another friend who is creative might assist you with DIY decorations or activities at your event. Assigning roles based on individuals' personalities and talents can ease some of the pressures associated with planning and ensure that



everyone feels included.

It's also important to communicate openly with each member of your bridal party about their roles and expectations. Clearly discuss what you envision for your wedding day, any specific responsibilities they may have, and even the financial commitments associated with being part of the bridal party. While some may be more than willing to contribute, others might have constraints that need to be acknowledged. Being transparent from the outset helps facilitate harmony among your group and can prevent misunderstandings later on.

Additionally, keep in mind the dynamics of the group. You want to create an atmosphere of joy and collaboration, so consider if there are any individuals who may not mesh well together. A successful bridal party works as a cohesive unit, celebrating and supporting you in a way that enhances your entire experience.

Finally, don't forget to consider your and their comfort levels on the wedding day itself. If you know someone isn't the best in front of large crowds, perhaps they'd be happier in a role that's less visibility-centric. Choosing the right people means ensuring everyone feels happy and at ease, which in turn contributes to a more joyful wedding atmosphere.



The bridal party selection process is as much about you finding your support system as it is about those individuals being honored in a special role in your life. Take the time to thoughtfully consider who you want beside you as you celebrate your love, creating memories that will last a lifetime.





6. Creative Ideas for Personalizing Your Wedding

When it comes to tying the knot, making the day uniquely yours can turn a traditional ceremony into a memorable celebration. "The Bride's Essential Wedding Planner" encourages couples to infuse personal touches into their wedding day, transforming it into a reflection of their love story and individual personalities.

One of the first and most impactful ways to personalize a wedding is through the choice of theme and color palette. Selecting colors and motifs that resonate with both partners' backgrounds, interests, and style can set the tone for the entire event. Consider integrating cultural elements or hobbies that are significant to you as a couple; for instance, if you share a love for travel, incorporating globes, maps, or airplane-themed decorations can create a warm reminder of your adventures together.

Moreover, custom invitations that reflect your love story can introduce guests to your theme right from the beginning. Couples can choose unique designs, fonts, and colors, or even include personal photos or illustrations that resonate with their journey. This not only sets the expectation for the day but also gives a sneak peek into the couple's relationship and future.

Another way to add a personal touch is through the ceremony itself. Writing



your own vows is a heartfelt approach that can deepen the emotional connection felt during the service. This intimate moment allows you to share your promises and intentions in a way that is meaningful to both of you. Beyond personalized vows, couples can incorporate rituals that have significance in their relationship, such as a unity ceremony, a sand blending, or even a family heirloom sharing.

Personalization can extend into the reception through the introduction of customized menus featuring your favorite dishes, cocktails, or even desserts that represent your cultural heritage or familial traditions. This not only enhances the culinary experience; it also tells a story to your guests about who you are as a couple and what delights you share.

Additionally, incorporating personal mementos can elevate the atmosphere. Consider displaying photographs from your relationship journey across tables or creating a memory wall highlighting key moments in your love story. This could even extend to creating custom signage that shares your engagement story, favorite quotes, or special moments that have shaped your relationship.

Guests also appreciate personalized favors that not only thank them for their presence but also reflect your personalities; these could range from handmade crafts to locally sourced treats. Further, you might consider



creating unique seating arrangements or a guestbook alternative, such as a shared canvas, to engage guests in a creative way.

Involving your loved ones is another incredible way to personalize your wedding. Invite family members or friends to contribute to elements of the day, such as reading a passage during the ceremony, playing music, or even designing floral arrangements. This sense of togetherness enhances the day's significance and creates lasting memories.

Ultimately, personalizing your wedding is about embracing your unique journey together and sharing it with those you love. By infusing these creative ideas, you can ensure that your wedding day is a true reflection of your love story—creating a beautiful tapestry woven from the threads of your past, present, and future.





7. Final Touches and Day-of Planning: Ensuring a Stress-Free Experience

As you approach your wedding day, the importance of careful planning escalates. The final touches and day-of preparations set the tone for your much-anticipated celebration, ensuring everything runs smoothly and reducing any potential stress on your special day. In this vital phase, organization and clarity play significant roles in creating a seamless experience.

Begin by confirming the schedule for the day, which should include timelines for hair and makeup, transportation, the ceremony, and the reception. Share this detailed itinerary with your bridal party, family members, and key vendors to keep everyone on the same page. A well-structured timeline prevents confusion and helps to manage the flow of the day effectively.

Next, designate a point person or a wedding coordinator, whether a professional or a trusted friend, to manage any unexpected issues that may arise. Having someone in charge will alleviate your stress so you can focus on enjoying the moments. Make sure this individual has a list of all vendors and contact information, along with details about your must-have shots for photography, specific ceremony cues, and any last-minute instructions for the team.



To ensure that your venue is set as per your vision, conduct a final walkthrough a few days before the wedding. Confirm decorations, layout, and seating arrangements with your planner or venue coordinator to make sure everything aligns with your ideas. This is also the perfect time to double-check with all vendors about arrival times, setup requirements, and services provided, ensuring everyone is aligned with your plans.

Additionally, consider preparing an emergency kit comprising essentials such as sewing kits, stain removers, breath mints, and a phone charger. This proactive measure guarantees that minor hiccups don't derail your day. Having this kit on hand offers peace of mind and empowers you to tackle unforeseen challenges confidently.

The day before the wedding should be dedicated to relaxation. Gather your bridal party for a fun pre-wedding event, such as a casual dinner or spa night. This allows you to bond and shifts focus away from any lingering stresses regarding the wedding day.

On your wedding day, remain focused on the love and commitment you are celebrating. Take moments to breathe, soak in your surroundings, and enjoy the company of your loved ones. Remember that not everything may go perfectly according to plan, and that's okay. By adhering to these final



touches and preparations, you set the stage for a beautiful day filled with cherished memories.



5 Key Quotes of The Bride's Essential Wedding Planner

1. "Planning a wedding is a journey, and every detail brings you closer to your dream day."

2. "Communication with your partner is key; sharing your visions and desires will create a stronger bond as you plan your future together."

3. "Embrace the chaos; sometimes the unexpected moments lead to the best memories on your big day."

4. "Every wedding is unique, just like the love story it celebrates – let your personality shine through in every element of your planning."

5. "Remember that the heart of your wedding is the love you share; focus on what truly matters and let go of perfectionism."









1000+ Book Summaries to empower your mind 1M+ Quotes to motivate your soul

